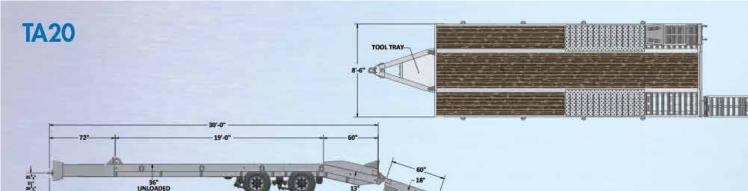
# PITTS Trailers Since 1976



You're Ahead With A Pitts Behind™



### CAPACITY

▶ 40,000 lb capacity at 55 MPH

21'-0"

## **ESTIMATED TARE WEIGHT**

TA20: 7,600 lbs

#### DIMENSIONS

- Overall: 102" width x 30' length
- Platform: 36" height x 24' length
- Dovetail: 60" length
- Ramp: 23 ½" width x 60" length

#### LOAD BASE

▶ 1 ½" Premium Apitong

#### MAIN RAILS

► W14" x 22# A572 Gr. 50 - High Tensile

#### CROSSMEMBERS

215/75R17.5

▶ 6" Jr. I-Beam A572 Gr. 50 - High Tensile

#### **AXLES**

▶ (2) Heavy Duty 22,500 lbs

#### BRAKES

▶ 12 ¼" X 7 ½" Air - ABS

#### SUSPENSION

► Heavy Duty H9700

#### TIRES

► (8) 215/75R x 17.5 - 16 Ply Radial

#### WHEELS

▶ 8 Hole, Hub Piloted

## ELECTRIC SYSTEM

▶ Grote Ultra Blue™ – Sealed Wiring Harness – Grote™ High Count LED Lights

# HITCH

Adjustable Pintle Eye

## LANDING GEAR

Heavy Duty Drop Leg 2-Speed

## PAINT

Shot Blasted – Primed – Painted with PPG™ Automotive Grade Acrylic Urethane Top Coat

#### CAPACITY

▶ 50,000 lb capacity at 55 MPH

# **ESTIMATED TARE WEIGHT**

► TA25: 10,850 lbs

## DIMENSIONS

- Overall: 102" width x 35' length
- Platform: 36" height x 29' length
- Dovetail: 60" length
- Ramp: 23 ½" width x 60" length

## LOAD BASE

▶ 1 ½" Premium Apitong

# MAIN RAILS

▶ W14" x 26# A572 Gr. 50 - High Tensile

#### CROSSMEMBERS

▶ 6" Jr. I-Beam A572 Gr. 50 - High Tensile

## **AXLES**

▶ (3) Heavy Duty 22,500 lbs

## BRAKES

► 12 1/4" X 7 1/2" Air - ABS

# SUSPENSION

► Heavy Duty H9700

# TIRES

► (12) 215/75R x 17.5 - 16 Ply Radial

### WHEELS

▶ 8 Hole, Hub Piloted

#### **ELECTRIC SYSTEM**

▶ Grote Ultra Blue<sup>™</sup> – Sealed Wiring Harness – Grote<sup>™</sup> High Count LED Lights

# HITCH

► Adjustable Pintle Eye

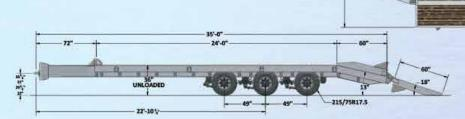
# LANDING GEAR

► Heavy Duty Drop Leg 2-Speed

# PAINT

► Shot Blasted – Primed – Painted with PPG<sup>™</sup> Automotive Grade Acrylic Urethane Top Coat

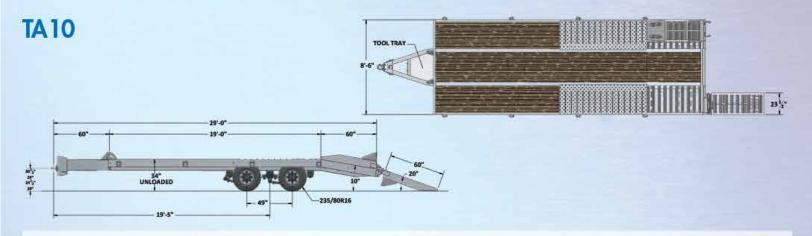












#### CAPACITY

20,000 lb capacity at 55 MPH

#### **ESTIMATED TARE WEIGHT**

► TA10: 5,900 lbs

## DIMENSIONS

- Overall: 102" width x 29' length
- Platform: 34" height x 24' length
- Dovetail: 60" length
- Ramp: 23 ½" width x 60" length

## LOAD BASE

▶ 1 ½" Premium Apitong

### MAIN RAILS

► W12" x 16# A572 Gr. 50 - High Tensile

#### **CROSSMEMBERS**

▶ 6" Jr. I-Beam A572 Gr. - High Tensile

#### **AXLES**

▶ (2) Heavy Duty 10,000 lbs

#### BRAKES

▶ 12 1/4" X 4" Electric

#### SUSPENSION

► Heavy Duty H9700

#### TIRES

► (8) 235/80R16 (E)

#### WHEELS

▶ 8 Hole "Budd" Type Disc

#### **ELECTRIC SYSTEM**

▶ Grote Ultra Blue™ – Sealed Wiring Harness – Grote™ High Count LED Lights

#### HITCH

► Adjustable Pintle Eye - 4 Position

## LANDING GEAR

► Heavy Duty Drop Leg 2-Speed

# PAINT

Shot Blasted – Primed – Painted with PPG<sup>™</sup> Automotive Grade Acrylic Urethane Top Coat

#### CAPACITY

▶ 24,000 lb capacity at 55 MPH

# **ESTIMATED TARE WEIGHT**

► TA12: 6,250 lbs

## DIMENSIONS

- ► Overall: 102" width x 29' length
- Platform: 34" height x 24' length
- ► Dovetail: 60" length
- ▶ Ramp: 23 ½" width x 60" length

# LOAD BASE

▶ 1 1/2" Premium Apitong

# MAIN RAILS

► W12" x 16# A572 Gr. - 50 High Tensile

#### CROSSMEMBERS

▶ 6" Jr. I-Beam A572 Gr. - High Tensile

### AXLES

▶ (3) Heavy Duty 12,000 lbs (3)

# BRAKES

▶ 12 1/4" X 5" Electric

# SUSPENSION

► Heavy Duty H9700

### TIRES

▶ (8) 235/80R16 (E)

## WHEELS

▶ 8 Hole, "Budd" Type Disc

#### **ELECTRIC SYSTEM**

▶ Grote Ultra Blue<sup>™</sup> – Sealed Wiring Harness – Grote<sup>™</sup> High Count LED Lights

## нітсн

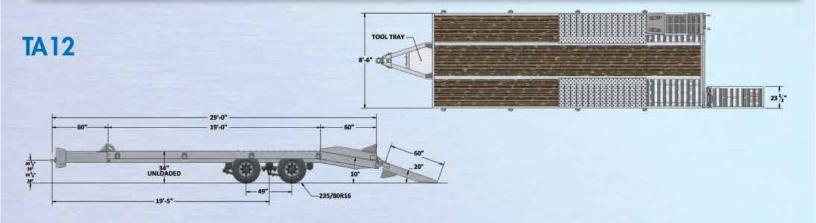
Adjustable Pintle Eye

# LANDING GEAR

Heavy Duty Drop Leg 2-Speed

## PAINT

► Shot Blasted – Primed – Painted with PPG™ Automotive Grade Acrylic Urethane Top Coat



# PITTS Trailers Since 1976



You're Ahead With A Pitts Behind™